# Pollinator Protection for Pesticide Applicators

Gary Fish Maine Board of Pesticide Control 28 SHS Augusta, ME 04333-0028 207-287-7545 gary.fish@maine.gov




# Life with bees....



Whole Foods Market

Marla Spivak, University of Minnesota

# ... and without bees

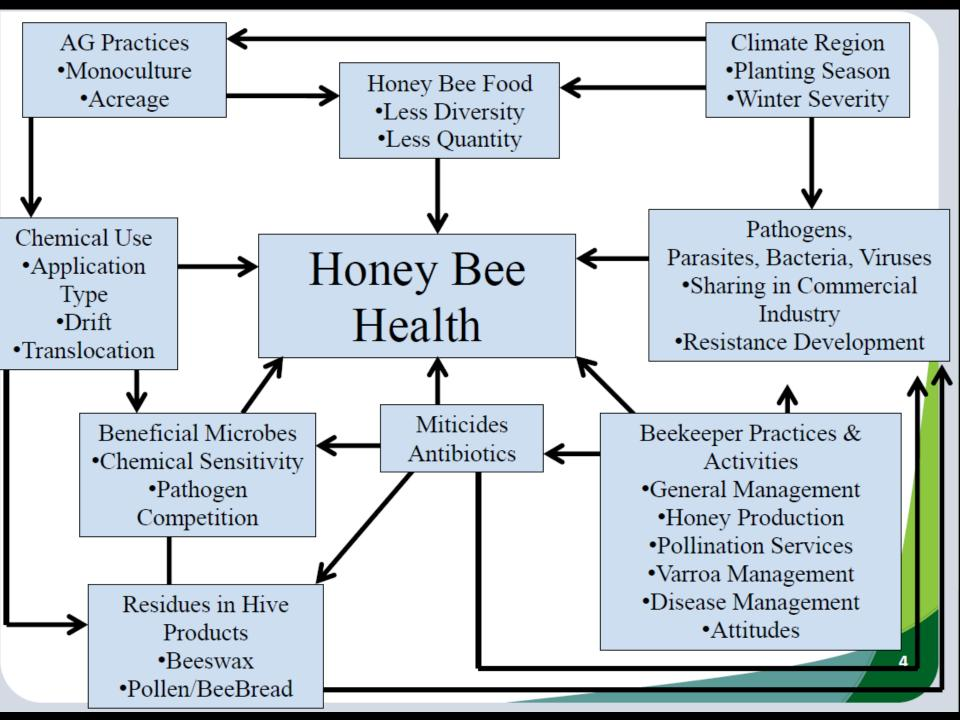


Marla Spivak, University of Minnesota

Whole Foods Market



David Hansen



# Who Are the Pollinators?

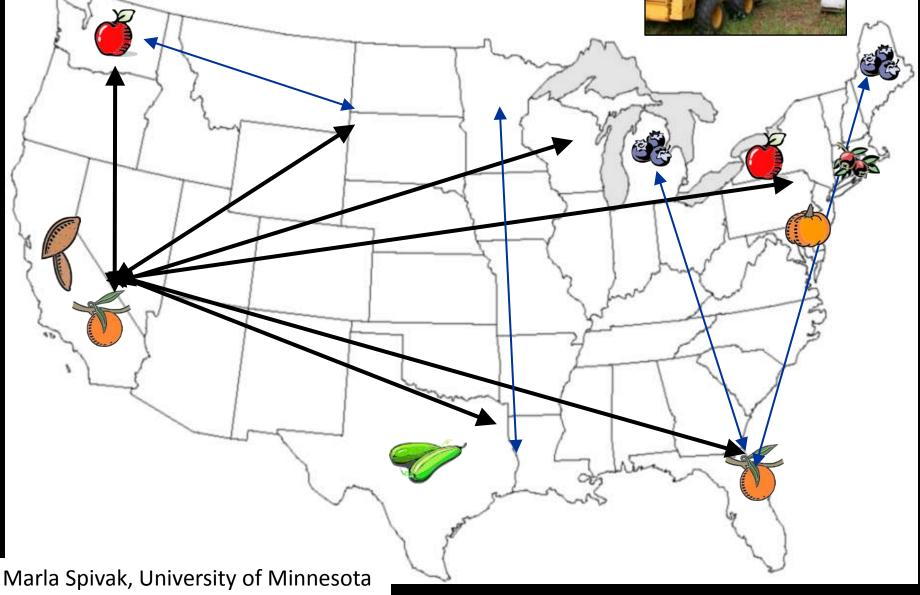
Honey bees are relied on to perform most of the commercial pollination.





### Major Migratory Routes of Honey Bee Colonies for Pollination





# Importance of Pollinators

- Fruit and seed production needed for the survival of the majority of flowering plants in our environment.
- Essential to the production of more than 85 crops.



1 out of every 3 bites
 of food can be attributed to pollinators.



## What organisms serve as pollinators?



Bee Decline from the beekeeper point of view -2009-2010 winter losses

Honey Bee Colony Losses in the U.S., winter 2009-2010\* (2010 – 2011 results similar)

Responding beekeepers attributed their losses to

- Starvation
- Weather
- Weak colonies in the Fall
- Mites 12%
- Poor queens
   10%
- Only 5% of beekeepers attributed Colony Collapse Disorder (CCD) as the major cause

32%

29%

14%







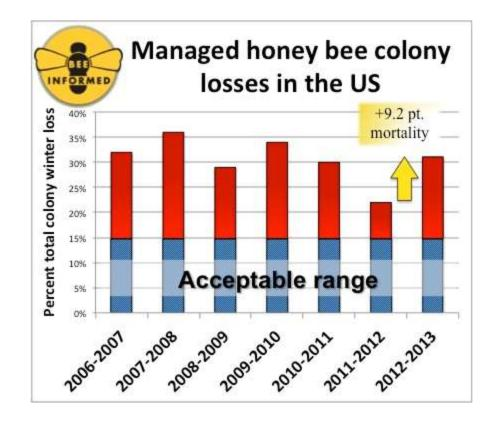
# Bee Decline from the beekeeper point of view - 2011-2012 winter losses

	% Selecting
Factor	That Factor
Poor Wintering	
Conditions	36.71
CCD	35.99
Pesticides	33.72
Varroa	25.64
Nosema	25.13
Weak in the Fall	24.10
Queen Failure	21.81
Don't Know	21.58
Starvation	20.89
Small Hive Beetle	19.78



http://www.beeccdcap.uga.edu/documents/spivak466.pdf

# Winter Loss Survey Results Over 7 Years



- Parasites and disease are major factors
- \* Increased genetic diversity is needed
- Poor nutrition has a major impact on bee and colony longevity
  - Mono-cropping may contribute to dietary deficiencies



- Need to improve collaboration and information sharing
- Additional research is needed to determine pesticide risks
- Undernourished or malnourished bees appear to be more susceptible to pathogens, parasites, and other stressors, including pesticides and other environmental contaminants.
  - Research is needed on forage, pollen quality, artificial and natural food sources, and food processing and storage in the hive.



- Federal and state partners should consider actions affecting land management to maximize available nutritional forage
  - to promote and enhance good bee health and
  - to protect bees by keeping them away from pesticide-treated crop acreage.



Consider adding a bee pasture!

- Pathogens and parasites have major negative impacts on colonies. The management of the parasitic Varroa mite and viruses needs special attention.
- More outreach to farmers on managing potential exposure of honey bees to pesticides is needed.
  - Efforts would benefit from involvement of beekeepers, crop consultants, pesticide manufacturers, pesticide applicators, state pesticide control agencies and extension educators.



# Varroa destructor mite sucks bee blood and circulates viruses



Marla Spivak, University of Minnesota

- Best management practices associated with bees and pesticide use exist, but are not widely or systematically followed by members of the crop producing industry.
  - We need informed and coordinated communication between growers and beekeepers and effective collaboration between stakeholders.

Sources for BMPs:

 Protecting Pollinators: Why and How Pesticide Applicators Can Help Them. North American Pollinator Protection Campaign.

How to Reduce Bee Poisoning from
 Pesticides. L. Hooven, R. Sagili, and E. Johansen.
 Protecting Honey Bees from Pesticides.
 Malcolm Sanford, Univ. of FL.
 Bee Health: The Role of Pesticides.
 Congressional Research Service 7-5700.
 Pollinators and Pesticide Stewardship.
 Coalition for Urban/Rural Environmental
 Stewardship, Syngenta, and Bayer CropScience.

- Beekeepers accentuated the need for accurate and timely bee kill incident reporting, monitoring, and enforcement.
- Breeding should emphasize traits such as hygienic behavior that confer improved resistance to Varroa mites and diseases (such as American Foulbrood).



http://www.beeccdcap.uga.edu/documents/spivak466.pdf

# Managed Pollinator Coordinated Agriculture Program Update Highlights

- Varroa mite is vector of Israeli Acute
   Paralysis Virus (IAPV) which is a potentially
   serious problem
- Sentinel apiary study
  - Bee mortality increases as Ag land % increases
  - 6.2 pesticides on average found in bee pollen
  - \* 130 different pesticide residues found but no trend associated with bee mortality
  - High levels of varroa = high levels of IAPV = low populations of adult bees and brood



## Managed Pollinator Coordinated Agriculture Program Update Highlights

- High degree of cross-infection of viruses between honey bees and native bumble bees
- Bee susceptibility to interactions (synergism) between agricultural insecticides and fungicides
- Some of those fungicides include, chlorothalonil, boscalid, captan, propiconazole and myclobutanil
- Acetamiprid is not very toxic to bees on its own, but when combined with propiconazole it becomes 900times more toxic



# **Pollinator Protection**

- Bee kills are in the news!Legislators are asking for bans or moratoriums all over the country
- Growers must be extremely careful
- This case involved "Safari" which is dinotefuran that was applied to control aphids just some linden trees had started to bloom
- The applicator was fined \$1,665.00 for not following the label

#### **Portland, Oregon**

### **PortlandTribune**

Pesticide causes largest mass bumblebee death on record

failing of second process ( second second second



Tonyi of Horanzatic of Drandbalvan and other publication wave found head universes at the Targe stores in Witnessella on Datasities, "Die Simonres war menge and brain start to Universit Publication Work, Arpenheits annual wat annuhele to cause public anonemente datasi the Jugde of Sone.

The source test is the source of a Maximum fraction of the Maximum Source test is a source of the source test is a source of the source test is the source of the source

#### Earl Blumenauer proposes moratorium on use of pesticides harming bees

-Created on Freday, an July analy agapt (Wretten by <u>Overa Law</u> T 🖶

U.S. Rep. Berl Elumenauer, D-Portland, introduced a bill in the U.S. House of Representatives on Priday that would place a national moratorium on the use of certain perforder suspected of harming bee

Biamentoner's measures would rearries use of premioning periodes, a clean that includes the chemical compound mapsetted of causing the manufes bombledese dearks mean the Target store in Wilcowille last month. An estimated 30,000 bese filed on or arimon Bircopan Lindon trees may the



Per (200 000), Andrew provinsion Darregion Dated Secondal Williamstein Target affan machan homorotan madha fhera heard to pasticular

store that state agriculture importory determined had been sprayed with an insecticide known as disconfuran, mild commercially as Safari.

The ag department later announced temporary restrictions in Oregon on the sale of 18 pesticides that contain disorteforan.

In April, the European Union created continent wide restrictions on the use of bee harming particides, is majority of member nations would to place a two-year has on the use of three neonicotinoids suspected of doing harm to been, according to the Pesticide applicators must reduce risks to honey bees and other pollinators.

Read the label Use IPM Follow Best Management Practices





# What Can You Do ...?

**OAs an applicator...** 

• Choose an insecticide with low hazard to bees

OCOMMUNICATE with beekeepers

**OTiming of application** 



pesticidepics.org

# What Can You Do ...?

#### **OAvoid drift**

- Good weed control in fields
- Be aware of blooming plants in the area when applying pesticides
- Mow blooming weeds around application sites before application, when possible





# Did You Know?

- Most pesticides are not acutely toxic to honey bees and other pollinators.
- As a general rule: insecticides pose greater concerns to pollinators than fungicides and herbicides, but all can have impacts.



However, not all insecticides are toxic to pollinators.



# Did You Know?

- New research shows that some combinations of insecticides and fungicides can be very toxic to bees.
- Research also shows that pollen contaminated with some fungicides can impact bee larvae by interfering with beneficial microbes used in making the "bee bread" (fermented pollen).
- Any pesticide that is toxic to insect pollinators will have new warnings on its label.







# Formulation types differ in risk to pollinators

- More risky
  - **O**Dusts
  - Microencapsulated
  - **O**Wettable powders
  - **O**Flowables
  - Emulsifiable concentrates
  - •Systemic products
  - Some adjuvants
    - •Super-Organosilicone surfactants



No endorsement intended or implied

#### OPEN BACOUS Freedy available online

PLos one

Learning Impairment in Honey Bees Caused by Agricultural Spray Adjuvants

Timothy J. Ciarlo<sup>+</sup>, Christopher A. Mullin, James L. Frazier, Daniel R. Schmehl

Department of Educatings, The Percepturia State University University Fad, Parceptures, United States of Advan-


#### Abstract

Backgrowed Spiny adjasents are often applied to crops in conjunction with apricultural periodies in order to boost the efficacy of the active ingendents). The adjasents therefore are largely assumed to be biologically inner and see therefore adjust to mean assume yand themsingling cluttering by engineering agencies. It must be an engineering and any engineering the peticides as they undeduct normal languing operations, meaning that they are likely represent to a week it was provided underwork between the spinor determines any determines effects on boost behavior.

Mechanishings Principal Plantings: An improved, astromated version of the probability entermine reflex (PD) acay with a highdiagnee of basis to strain approximation was and to measure the inflactory lawaring adding of homes heres transfer and any with adderbat down of the meast winkly used garay adjacents on almontels in the Contral Valley of California. These adfinests adjacent, downs of the meast winkly used garay adjacents on almontels in the Contral Valley of California. These adfinests adjacent, downs of the meast winkly used garay adjacents on almontels in the Contral Valley of California. These adfinests (asymptotic strained) and the impaction of 20 µg organizations surfacents), indicating harmful effects on homey been caused by agreedmentals perclosely believed to be interactual. Organizations were more active than the noticet adjacents, while the trap of currents were insertion, beginning on we required for the trated adjacent to have an effect on learning, in exposure to anternation control to be addiated integrations.

# Formulation types differ in risk to pollinators

O Less risky **O**Non-systemic granules • Soluble liquids and powders **O**Oil sprays •Some adjuvants Other non-ionic surfactants show some toxicity and • Crop oils are least toxic







No endorsement intended or implied

Different Tank Mixes may also increase risk to pollinators

- OSome combinations can be very risky...
  - •Insecticides mixed with miticides
  - •Insecticides mixed with fungicides or PBO
    - •Acetamiprid (Assail) and propiconazole (Orbit)
    - **O**Pyrethroids and propiconazole
    - •Piperonyl butoxide and some neonicotinoids
- Avoid tank mixes entirely



No endorsement intended or implied

# **Pollinator Protection Checklist**

- 1. Read and follow the label.
- 2. Determine if the pesticide is toxic to pollinators.
- 3. Learn about local pollinator visitation habits.
- 4. Use Integrated Pest Management.
- 5. Follow pesticide stewardship practices.
- 6. Cooperate and communicate with others.
- 7. Know symptoms of pesticide exposure to bees.
- 8. Check local ordinances pertaining to pollinators.





# **Pollinator Protection Checklist**

1. Read and follow ALL pesticide label directions and precautions.

 Must reduce risk of pesticide exposure to honey bees and other pollinators.





# Many insecticides have specific label warnings



**BEE CAUTION:** May kill honeybees and other bees in substantial numbers. This product is highly toxic to bees exposed to direct treatment or residues on crops or weeds in bloom.

Notifying beekeepers within 1 mile of treatment area at least 48 hours before product is applied will allow them to take additional steps to protect their bees.

Limiting applications to times when bees are least active, e.g., within 2 hours of sunrise or sunset, will minimize risk to bees.

For crops in bloom (except corn and soybeans):

Do not apply this product to target crops or weeds in bloom. For corn and soybeans:

If application cannot be avoided when target crop or weeds are in bloom, limiting applications to times when bees are least active, e.g., within 2 hours of sunrise or sunset, will minimize risk to bees.



### Look for the bee icon on new labels

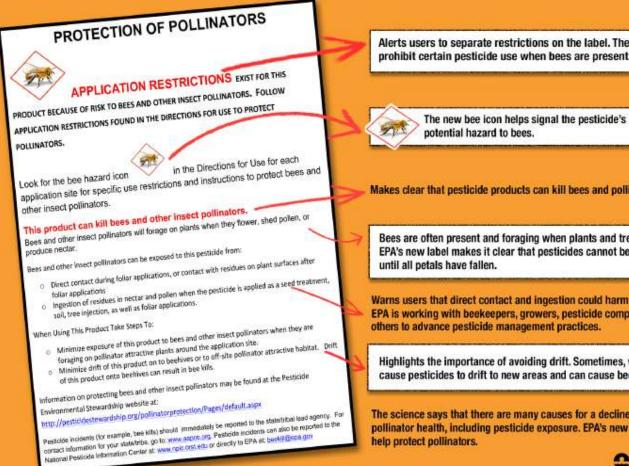
- Products with acute or residual toxicity to pollinators will have the bee icon on their labels
- The new warnings will be next to that icon



## **Pollinator Protection**

#### THE NEW EPA BEE ADVISORY BOX

On EPA's new and strengthened pesticide label to protect pollinators



Alerts users to separate restrictions on the label. These prohibit certain pesticide use when bees are present.

Makes clear that pesticide products can kill bees and pollinators.

Bees are often present and foraging when plants and trees flower. EPA's new label makes it clear that pesticides cannot be applied

Warns users that direct contact and ingestion could harm pollinators. EPA is working with beekeepers, growers, pesticide companies, and

Highlights the importance of avoiding drift. Sometimes, wind can cause pesticides to drift to new areas and can cause bee kills.

The science says that there are many causes for a decline in pollinator health, including pesticide exposure. EPA's new label will



Read EPA's new and strengthened label requirements: http://go.usa.gov/jHH4

# **Pollinator Protection Checklist**

- 2. Determine if the pesticide may be toxic to pollinators.
  - The Environmental Hazard section of a label will indicate if a pesticide is moderately or highly toxic to bees that contact the pesticide.



 There is also a "practically nontoxic to pollinators" category of pesticides.



## Even pesticides approved for organic grower use can be highly toxic to pollinators

#### **Toxicity of Common Organic-Approved Pesticides to Pollinators**

PESTICIDE	NON-TOXIC	LOW TOXICITY	HIGHLY TOXIC
Insecticides/Repellants/Pest Barriers			
Bacillus thuringiensis (Bt)			
Beauveria bassiana			
Cydia pomonella granulosis			
Diatomaceous Earth			
Garlie			
Insecticidal Soap			
Kaolin Clay			
Neem			11/
Horticultural Oil			
Pyrethrins			
Rotenone			
Sabadilla			
Spinosad			
Herbicides/Plant Growth Regulators/	Adjuvants		
Adjuvants			
Com Gluten			
Gibberellic Acid			
Horticultural Vinegar			
Fungicides			
Copper			12
Copper Sulfate			
Lime Sulfur			
Sulfur			

Eric Mader - The Xerces Society for Invertebrate Conservation

#### Soaps and Oils, only when directly sprayed upon the pollinator

#### INVERTERNATE CONSERVATION FACT SHEET **Organic-Approved Pesticides** Minimizing Risks to Pollinators



ir four theoremal species of bars are use tre to the United States. These wild inserts provide op pollaration onvices, and are often specialized for in periods firmer, sub a tosate ine, methand, or Reagn maps. They opeseculty is efficient pollination, high yield and his past thread

this de parastre Daugen hour le settlefand) is the same important somepail over to, its numbers are in declare become of day are still offset formal. This makes instea here: which are an animated \$3 billion worth of song polloconsulty as the U.S. around Materia bases are of your main fainning harmony smiller houses have their one can be received without the ros of arti-

need sollings incomes. Marialously have good assidues of will then, these paties have the effect

visite of how to believe and marily positioning. He income from operations: while assuming p sty Heat is used that the that halp protect pullination also may pr citil terretty, tends or and bestley, andruth and everythe begt, Iw other). The presence of these month run further s The reduced was of personales, as well on duce part pressure and the need for chemical text

## **PROTECTION OF POLLINATORS**

### **APPLICATION RESTRICTIONS** EXIST FOR THIS

PRODUCT BECAUSE OF RISK TO BEES AND OTHER INSECT POLLINATORS. FOLLOW APPLICATION RESTRICTIONS FOUND IN THE DIRECTIONS FOR USE TO PROTECT POLLINATORS.

Look for the bee hazard icon vin the Directions for Use for each application site for specific use restrictions and instructions to protect bees and other insect pollinators.

#### This product can kill bees and other insect pollinators. Bees and other insect pollinators will forage on plants when they flower, shed pollen, or produce nectar.

Bees and other insect pollinators can be exposed to this pesticide from:

- Direct contact during foliar applications, or contact with residues on plant surfaces after foliar applications
- Ingestion of residues in nectar and pollen when the pesticide is applied as a seed treatment, soil, tree injection, as well as foliar applications.

When Using This Product Take Steps To:

- Minimize exposure of this product to bees and other insect pollinators when they are foraging on pollinator attractive plants around the application site.
- Minimize drift of this product on to beehives or to off-site pollinator attractive habitat. Drift
  of this product onto beehives or off-site to pollinator attractive habitat can result in bee kills.

Information on protecting bees and other insect pollinators may be found at the Pesticide Environmental Stewardship website at:

http://pesticidestewardship.org/PollinatorProtection/Pages/default.aspx.

Pesticide incidents (for example, bee kills) should immediately be reported to the state/tribal lead agency. For contact information for your state, go to: www.aapco.org/officials.html. Pesticide incidents should also be reported to the National Pesticide Information Center at: <a href="http://www.npic.orst.edu">www.npic.orst.edu</a> or directly to EPA at: <a href="http://www.npic.orst.edu">beekill@epa.gov</a>

## New use directions – Ag products DIRECTIONS FOR USE



1. FOR CROPS UNDER CONTRACTED POLLINATION SERVICES

Do not apply this product while bees are foraging. Do not apply this product until flowering is complete and all petals have fallen unless the following condition has been met.

If an application must be made when managed bees are at the treatment site, the beekeeper providing the pollination services must be notified no less than 48-hours prior to the time of the planned application so that the bees can be removed, covered or otherwise protected prior to spraying.

## New use directions – Ag products

2. FOR FOOD CROPS AND COMMERCIALLY GROWN ORNAMENTALS NOT UNDER CONTRACT FOR POLLINATION SERVICES BUT ARE ATTRACTIVE TO POLLINATORS



Do not apply this product while bees are foraging. Do not apply this product until flowering is complete and all petals have fallen unless one of the following conditions is met:

- The application is made to the target site after sunset
- The application is made to the target site when temperatures are below 55°F
- The application is made in accordance with a government-initiated public health response
- The application is made in accordance with an active stateadministered apiary registry program where beekeepers are notified no less than 48-hours prior to the time of the planned application so that the bees can be removed, covered or otherwise protected prior to spraying

# New use directions – Ag products & Non-Ag products

 The application is made due to an imminent threat of significant crop loss, and a documented determination consistent with an IPM plan or predetermined economic threshold is met. Every effort should be made to notify beekeepers no less than 48-hours prior to the time of the planned application so that the bees can be removed, covered or otherwise protected prior to spraying.

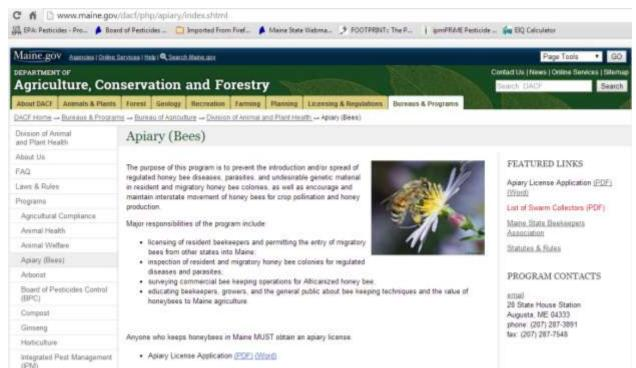
#### 3. Non-Agricultural Products:



Do not apply [insert name of product] while bees are foraging. Do not apply [insert name of product] to plants that are flowering. Only apply after all flower petals have fallen off.

# The DACF has a registered beekeeper list

Urban & suburban applicators can contact the DACF apiarist to find out if any registered beekeepers are within 2 miles of the areas they are planning to apply pollinator toxic pesticides



# **Residual Toxicity**

## **Definition:**

Residues on plants which can harm pollinators that visit the area after the treatment is dry or absorbed by the soil

Some pesticides have extended residual toxicity to bees and other pollinators.



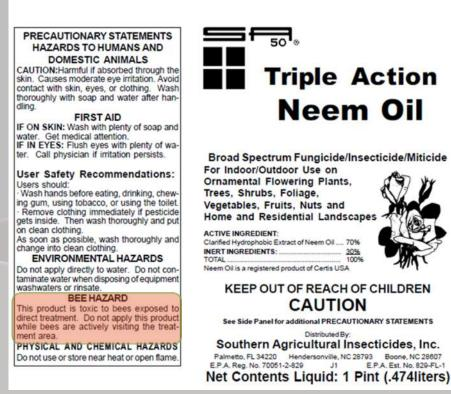


# **Residual Toxicity**

If the pesticide <u>does not</u> have extended residual toxicity:

The pesticide can still harm pollinators exposed to direct treatment; during or shortly after the application while the plants are still wet.

Can often be applied after evening pollinator foraging is complete without harming pollinators that arrive the next day.





## Additional Restrictions for pesticide with Extended Residual Activity

www.epa.gov/pesticides/ecosystem/pollinator/bee-label-info-lrt.pdf

#### 2. FOR FOOD CROPS AND COMMERCIALLY GROWN ORNAMENTALS NOT UNDER CONTRACT FOR POLLINATION SERVICES BUT ARE ATTRACTIVE TO POLLINATORS



Do not apply this product while bees are foraging. Do not apply this product until flowering is complete and all petals have fallen unless one of the following conditions is met:

- The application is made to the target site after sunset
- The application is made to the target site when temperatures are below 55°F
- The application is made in accordance with a government-initiated public health response
- The application is made in accordance with an active stateadministered apiary registry program where beekeepers are notified no less than 48-hours prior to the time of the planned application so that the bees can be removed, covered or otherwise protected prior to spraying
- The application is made due to an imminent threat of significant crop loss, and a documented determination consistent with an IPM plan or predetermined economic threshold is met. Every effort should be

# Northern wintered bees fly at lower temps

- Northern bees may fly at temps in the mid – high 40's
- Especially to visit early blooming trees, shrubs and weeds
  - \* Serviceberry
  - \* Cherries
  - \* Willow
  - \* Crabapples
  - Bluets
  - Dandelion
  - Rhodora







## **Residual Toxicity**

Environmental conditions can affect residual toxicity.

Examples: Low
 temperatures or heavy
 dews for the night or
 early AM after
 application may
 increase residual
 toxicity.





- 3. Understand local pollinator visitation habits.
  - Pollinators are at most risk when ANY vegetation is blooming.
  - Observe application timing on the label relative to the blooming stage of crop and other plants.
  - The right timing may be reduced by extended bloom or unfavorable weather conditions.
  - Evening or nighttime applications are generally the least harmful to honey bees.





# **During Application**

 Watch for bee activity.

University of Idaho

- Stop spraying if bees are present at the application site.
- Be careful with refill or mixing/loading operations.
  - Clean up any spills.
  - Don't contaminate any standing water.



- 4. Use Integrated Pest Management (IPM)
  - Consider all suitable practices for managing pests.
  - Use cultural practices that discourage pests from using a crop or landscape as a habitat.
  - Carefully diagnose your pest problems.
  - Monitor and assess pest populations to determine when levels warrant pesticide treatment.



### www.gotpests.org



- 4. Use Integrated Pest Management (IPM)
  - Determine your best combination of management options.
  - Use the recommended pesticide at the lowest appropriate labeled rate, based on the life stage of the pest/infestation level with the proper timing and placement.
    - Using rates below the labeled rate may cause loss of control or development of pest resistance.

			Rate
	Crops	Insects	DuPont <sup>™</sup> LANNATE® LV Pts. Per Acre
PE	Broccoli	Loopers Diamondback Moth	1 1/2 - 3 **

5. Always follow pesticide stewardship practices.

- Minimize spray drift.
- Minimize volatility.
- Minimize off-site drift of seed treatment materials.





# Minimize Spray Drift

Establish appropriate buffers.

Check weather forecast.

Shut off the sprayer when making turns and near ponds and other sources of water.

## Choose low pressure or lowdrift nozzles.







# Minimize Vapor Drift

- More prone to pesticides formulated as emulsifiable concentrates.
- Spray during cool temperatures.
- Soil-incorporate volatile products.
- Use relatively coarse spray droplets.

XR110025 (50)	15 20		M	0.15 0.18	19 23	11.1
	30		F	0.22	28	16.3
	40		F	0.25	32	18.6
	50		F	0.28	36	21
	60		F	0.31	40	23
	15	M	Μ	0.18	23	13.4
XR8003	20	M	Μ	0.21	27	15.6
XR11003 (50)	30	M	F	0.26	33	19.3
	40	M	F	0.30	38	22
	50	Μ	F	0.34	44	25
	60	F	F	0.37	47	27
WB COAC	15	C	Μ	0.24	31	17.8
XR8004 XR11004 (50)	20	С	Μ	0.28	36	21
	30	M	Μ	0.35	45	26
	40	M	Μ	0.40	51	30
	50	M	E	0.45	58	33
	60	M	F	0.49	63	36
Magaz	15	C	Μ	0.31	40	23
XR8005	20	ç	Μ	0.35	45	26
XR11005	30		Μ	0.43	55	32
and the second s	40	M	М	0.50	64	37
(50)	50	M	M	0.56	72	42
	60	M	F	0.61	78	45
XR8006	15 20	cc	CC	0.37	47	27
ANOUUD		2				
XR11006	30 40	c	M	0.52 0.60	67 77	39 45
(50)	50	2	M	0.60	86	50
	60	č	M	0.73	93	54



Minimize Off-Site Drift of Seed Treatment Materials



## Specific label information takes precedence.

Always buy and use high quality seed, free from excessive dust.

When the pesticide needs to be coated onto the seed, always use an appropriate coating system to keep abrasion of coated pesticide to a minimum.



## Minimize Off-Site Drift of Seed Treatment Materials



Follow planter manufacturer recommendations for use of talc, graphite, or other flow agent.

Avoid excess to minimize dust.

Avoid releasing dust from seed treatments into the air that could expose pollinators.

 Be careful when opening seed containers and when filling, emptying, or cleaning the planting equipment.



# **After Application**

 Properly dispose of leftover tank mix, rinsates and wash waters.

University of Idaho

- Bees are attracted to water sources.
- Cover, drain, or dispose of any puddles or pools.
- Store unused pesticides in a secure facility.





6. Cooperate and communicate with others who are concerned about preserving beneficial insects, including pollinators.

- Beekeepers
- Custom applicators
- Neighboring growers





## Pollinator Protection requires COMMUNICATION!

Growers

Applicators

Beekeepers

# What Can You Do ...?

**O**As a Beekeeper... • Notify applicator of the location of hives **O** Have your contact information on the hives **OAll bee medications, even** organic ones, (miticides) can also contribute to these problems. Minimize your use



http://scientificbeekeeping.com/

# What Can You Do ...?

O When highly toxic & long residual pesticides are applied nearby:
O consider moving hives
O When highly toxic & short residual pesticides are applied nearby :
O confine your bees





http://www.aces.uiuc.edu/vista/html\_pubs/BEEKEEP/CHAPT6/chapt6.html

7a. Know the common symptoms of honey bee exposure to pesticides

7b. Know what other stressors impact bee health.





## Common Symptoms of Honey Bee Exposure to Pesticides

Excessive numbers of dead bees in front of hives.Lack of the usual numbers of foraging bees, if not weather-related.

Bees in front of hives that appear disoriented and unable to fly.





## Common Other Stressors to Bee Health

Colony starvation and nutritional deficiency.

Excessive cooling or heating of the colony and brood.

Parasites.







8. Check for specific local ordinances pertaining to pollinators, especially beehive locations or designated preserves.

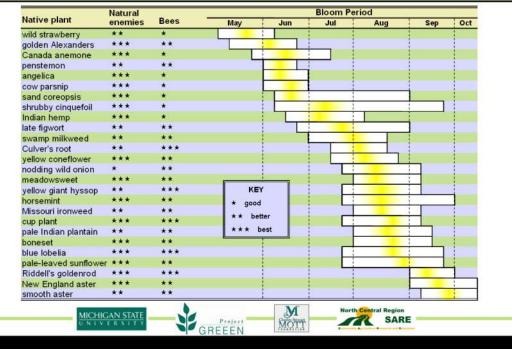




#### What we all can do to improve pollinator survival?

- Grow plant for pollinators
- Convert lawns and fallow field areas to bee gardens or bee pastures
- Simply planting clovers, sunflowers or asters can make a big difference

#### Bloom Timing of Native Plants Attractive to Beneficial Insects



Attracting Beneficial Insects with Native Flowering Plants by Doug Landis, Rufus Isaacs Use of this presentation or parts of this presentation is encouraged as long as this credit slide is included.

#### Photo/Graphic Credits:

Cooperative Extension College of Agricultural Sciences

- Tom Butzler, Penn State Extension (slides 2, 3, and 4).
- Environmental Protection Agency (slides 8, 12, and 30).
- iStockphoto.com (slides 25 and 27).
- Penn State Pesticide Education Program (slides 5, 7, 24, and 28).

#### **Resources:**

PENNSTATE

- Bee Labeling Info Graphic (PDF). U.S. EPA. http://www.epa.gov/opp00001/ecosystem/pollinator/bee-label-info-graphic.pdf
- Pollinator Protection web page, U.S. EPA. http://www.epa.gov/pesticides/ecosystem/pollinator/
- Pollinators and Pesticide Stewardship. Coalition for Urban/Rural Environmental Stewardship, Syngenta, and Bayer CropScience. http://pesticidestewardship.org/pages/resources.aspx



### Penn State Extension Pesticide Education Program





This presentation was created in partnership with the Pesticide Education Program, Penn State Cooperative Extension; and the Pennsylvania Department of Agriculture.

> It was slightly modified by Washington State University Urban IPM and Pesticide Safety Education Program

Where trade names appear, no discrimination is intended, and no endorsement by WSU or Penn State Cooperative Extension is implied. WSU and Penn State is committed to affirmative action, equal opportunity, and the diversity of its workforce.

© The Pennsylvania State University 2013

September 2013



Penn State **Extension** Pesticide Education Program

# Other contributors to this presentation

- \* Frank Drummond University of Maine
- \* Tony Jadczak MDACF
- \* Sherm Takatori Idaho Department of Agriculture
- \* Thia Walker Colorado State University
- \* Carol Black Washington State University
- \* Jack Peterson Arizona Department of Agriculture
- \* Kerry Richards Penn State University

## Resources

- \* http://www.usda.gov/documents/ReportHoneyBeeHealth.pdf
- \* http://www.beeccdcap.uga.edu
- \* http://pesticidestewardship.org/PollinatorProtection/Pages/default.aspx
- http://www.epa.gov/opp00001/ecosystem/pollinator/

## Questions?

### \* That's all folks!